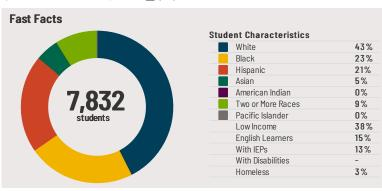
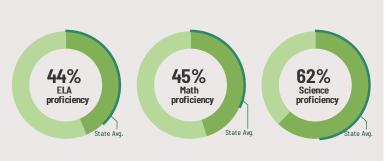
Evanston CCSD 65

♀ 1500 Mcdaniel Ave Evanston, IL 60201 ☎ (847) 859-8010

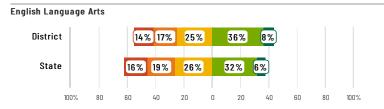


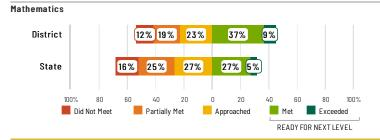
Grades: PK - 8 Superintendent: Dr.Devon Horton



Academic Success

All Illinois students in grades 3-8 take the IAR assessment each year. High school students take the SAT in English Language Arts and Math.





District Finance

Instructional Spending per Pupil includes only the activities directly dealing with the teaching of students or the interaction between teachers and students.



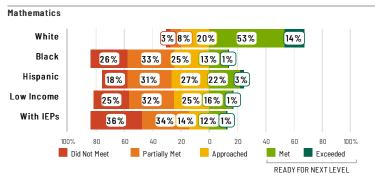
Operational Spending per Pupil includes all costs for overall operations in this district, including Instructional Spending, but excluding summer school, adult education, capital expenditures, and long-term debt payments.

	2016	2017	2018	\$15.5k
District	\$14,521	\$14,266	\$15,212	\$14.5k
State	\$12,973	\$13,337	\$13,764	\$13.5k \$12.5k

Success by Student Group

This display shows IAR ELA & Math performance levels for each student group. No data is shown for groups with fewer than 10 students.





Student Attendance and Mobility

Attendance Rate

Rate at which students are present at school, not including excused or unexcused absences

Chronic Absenteeism

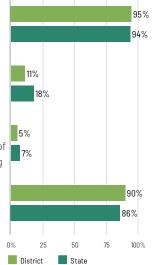
Percentage of students who miss 10 % or more of school days per year either with or without a valid excuse

Student Mobility

Percentage of students who transfer in or out of the school during the school year, not including graduates

Teacher Retention

Percentage of full time teachers who return to the same school year to year




Evanston CCSD 65

Schools in District					
School Name	Grades	Summative Designation	School Name	Grades	Summative Designation
Chute Middle School	6 - 8	Targeted	Lincoln Elem School	K-5	Commendable
Haven Middle School	6 - 8	Commendable	Lincolnwood Elem School	K - 5	Commendable
Nichols Middle School	6 - 8	Commendable	Oakton Elem School	K - 5	Commendable
Dawes Elementary School	K - 5	Commendable	Orrington Elem School	K - 5	Exemplary
Dewey Elem School	K - 5	Commendable	Walker Elem School	K - 5	Commendable
Dr Bessie Rhodes Sch Global Studies	K - 8	Commendable	Washington Elem School	K - 5	Exemplary
Dr ML King Jr Literary & Fine Arts Sch	K - 8	Commendable	Willard Elem School	K - 5	Exemplary
Kingsley Elementary School	K - 5	Exemplary	Joseph E Hill Education Center	PK	

Achievement Gap

Achievement gaps display the differences in academic performance between student groups. The display below shows the gap in readiness for the next level between low income (LI) students and non-low income (non-LI) students on the IAR assessment for both English Language Arts (ELA) and Math.



	IAR ELA		IAR Math		
	District	State	District	State	
Non-Low Income	60%	53%	62%	47%	
LowIncome	18%	23%	17%	17%	
Gap	-43	-30	-45	-30	

Educator Measures

This district has had an average of **2 principal(s)** at the same school over the past 6 years. District wide in the last three years, an average of **90% of teachers** return to the same school each year.

FOR MORE INFORMATION

Visit MillinoisReportCard.com to see additional details about each item of information for this school. There you will find charts spanning multiple years, detailed explanations, resources, more of the school's programs and activities, and powerful tools that let you dig deeper into data.

Most of this data has been collected by ISBE from school districts through data systems. Some information, such as the School Highlights, is entered directly by principals and can be updated throughout the year.